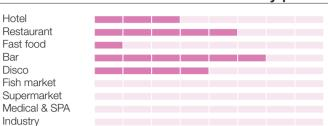


IMF 58 HC



Self-contained ice maker - Paddle system Daily production up to 56 kg



► Position n°

Disco Industry



- Hollow cube
- AISI 304 SS Scotch Brite finish
- Tropical class +43°C
- · Adjustable Stainless Steel feet
- Removable and cleanable air filter
- Air or water cooling system
- Easy cleanable internal rounded surfaces
- HCFC-Free insulated storage
- FDA approved -ABS water basin
- Basin tipping safety system
- RoHS Free
- Disappearing insulated door
- Electromechanical operation
- ON-OFF rocker switch
- Automatic water charge
- Standard and special voltages
- HFC Free

























AISI 304 SS Scotch Brite finish



Removable and cleanable air filter

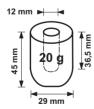


FDA approved - ABS water basin



Disappearing insulated

► Available ice cube size



Prod. 24h

	Air temp.		Water temp.		kg	lbs
,	10° C	50° F	7° C	45° F	56	123
•	21° C	70° F	15° C	60° F	46	101

2 Years Warranty subject to limitations

► Certifications available for this model

















www.bremagroup.it info@bremaicegroup.it We are Brema

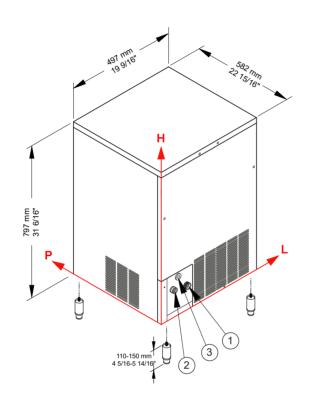




IMF 58 HC



Self-contained ice maker - Paddle system Daily production up to 56 kg



► Working conditions

• Location: Indoor

	Min	Max
Ambient temperature	+10° C / +50° F	+43° C / 110° F
Water temperature	+3° C / +37° F	+32° C / +90° F
Voltage	-10%	+10%
Water inlet pressure	1bar (14 psi)	6bar (84 psi)

▶ Performances

	·-		Water temperature						
	•	7° C	45° F	15° C	60° F	21° C	70° F		
Air temperature	10° C	56 kg							
	50° F		123 lbs						
	21° C			46 kg					
	70° F				101 lbs				
	32° C					34 kg			
	90° F						75 lbs		

▶ Connections

All measures are referred to the rear bottom-left corner (L-H-Ø)

- 1) Water in.: 129 mm / 5 1/16" 132 mm / 5 3/16" 3/4"
- 2 Water out.: 56 mm / 2 3/16" 154 mm / 6 1/16" 24 mm / 15/16"
- (3) Electrical connections: 94 mm / 3 11/16" 202 mm / 7 15/16"

► Technical information

20 kg / 44 lbs
3
A - W
A-20g
R290
220-240 V ~ 50 Hz
420 W
10 A
21 kWh/100kg

Water consumption	A: 4 l/kg - 47,9 gal/100 lbs				
	W: 13 l/kg - 155,8 gal/100 lbs				
Sizes (L-P-H mm)	497 - 582 - 797				
(L-P-H in)	19 9/16 - 22 15/16 - 31 6/16				
Sizes with pack (L-P-H mm)	550 - 630 - 960				
(L-P-H in)	21 10/16 - 24 13/16 - 37 13/16				
Net weight	54 kg / 119 lbs				
Gross weight	62 kg / 137 lbs				
Finish	Acciaio inox 18/8, scotch brite				

All the technical information must be considered at the following conditions:

Sizes without feet

Standard Cube (20 g)

Ambient temperature +21° C

Water temperature +15° C

Electrical consumption at +32° C (standard voltage)
Average power consumption at +43° C (standard voltage)

Models and specifications are subject to change without notice

Rev. 03 - Issued January 2025

We are Brema



