


CB 316 HC



Self-contained ice maker - Sprayer system Daily production up to 42 kg

Hotel Restaurant Fast food Bar Disco Fish market Supermarket Medical & SPA Industry



► Features & Plus

- Resistant and crystal cube
- AISI 304 SS Scotch Brite finish
- Tropical class +43°C
- Adjustable Stainless Steel feet
- Removable and cleanable air filter
- Air or water cooling system
- Easy cleanable internal rounded surfaces
- HCFC-Free insulated storage
- RoHS Free
- Disappearing insulated door
- Electromechanical operation
- ON-OFF rocker switch
- Standard and special voltages
- HFC Free
- Automatic Washing system
























► Position n°





Green-Tech Design



Side openings for better ventilation

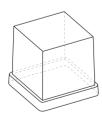


Double water inlet (W models only)



Plug-in electrical

► Available ice cube size



Cube 23 grams dimensions H 31.5 x L 32.5

▶ Prod. 24h

	Air te	emp.	Water	temp.	kg	lbs
, O	10° C	50° F	7° C	45° F	42	93
	21° C	70° F	15° C	60° F	38	84

2 Years Warranty subject to limitations

► Certifications available for this model























www.bremagroup.it info@bremaicegroup.it



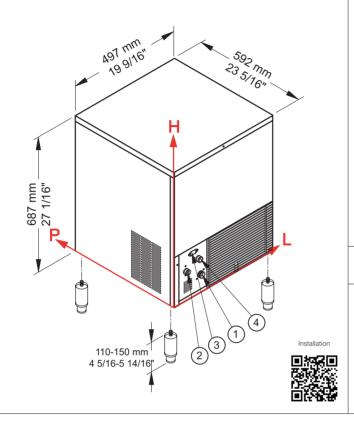




CB 316 HC



Self-contained ice maker - Sprayer system Daily production up to 42 kg



► Working conditions

• Location: Indoor

	Min	Max
Ambient temperature	+10° C / +50° F	+43° C / 110° F
Water temperature	+3° C / +37° F	+32° C / +90° F
Voltage	-10%	+10%
Water inlet pressure	1bar (14 psi)	6bar (84 psi)

▶ Performances

	, ii		Water temperature						
		•	7° C	45° F	15° C	60° F	21° C	70° F	
	Ф	10° C	42 kg						
Air temperature	tur	50° F		93 lbs					
	era	21° C			38 kg				
	amk	70° F				84 lbs			
	ir te	32° C					30 kg		
	< <	90° F						66 lbs	

▶ Connections

All measures are referred to the rear bottom-left corner (L-H-Ø)

- ① Water in.: 130 mm / 5 2/16" 95 mm / 3 12/16" 3/4"
- 2 Water out.: 56 mm / 2 3/16" 155 mm / 6 2/16" 24 mm / 15/16"
- (3) Electrical connections: 95 mm / 3 12/16" 225 mm / 8 14/16" (4) Cond. water in: 119 mm / 4 11/16" 181 mm / 7 2/16" 3/4"
- 4 Only for water cooling systems

► Technical information

Production in 24h	38 kg / 84 lbs			
Store capacity, up to	16 kg / 35 lbs			
Cooling system	A - W			
Kind of cube	Q-23g			
Refrigerant	R290			
Standard voltage	220-240 V ~ 50 Hz			
Average power consumption	340 W			
Fuse	10 A			
Electrical consumption	22 kWh/100kg			

Water consumption	A: 3 l/kg - 35,9 gal/100 lbs				
	W: 13,5 l/kg - 161,8 gal/100 lbs				
Sizes (L-P-H mm)	497 - 592 - 687				
(L-P-H in)	19 9/16 - 23 5/16 - 27 1/16				
Sizes with pack (L-P-H mm)	550 - 660 - 860				
(L-P-H in)	21 10/16 - 26 - 33 14/16				
Net weight	40 kg / 88 lbs				
Gross weight	48 kg / 106 lbs				
Finish AIS	SI 304 stainless steel, scotch brite				

All the technical information must be considered at the following conditions:

Sizes without feet

Standard Cube (23 g)

Ambient temperature +21° C

Water temperature +15° C

Electrical consumption at +32° C (standard voltage)

Average power consumption at +43° C (standard voltage)

Models and specifications are subject to change without notice

Rev. 03 - Issued January 2025



